# Hackathon: the circular diaper

#### Team 8 - Eins, Zwei, Dry



# The Circular Diaper (%)





### **20 billion diapers**

end up in landfills every year




Before disappearing

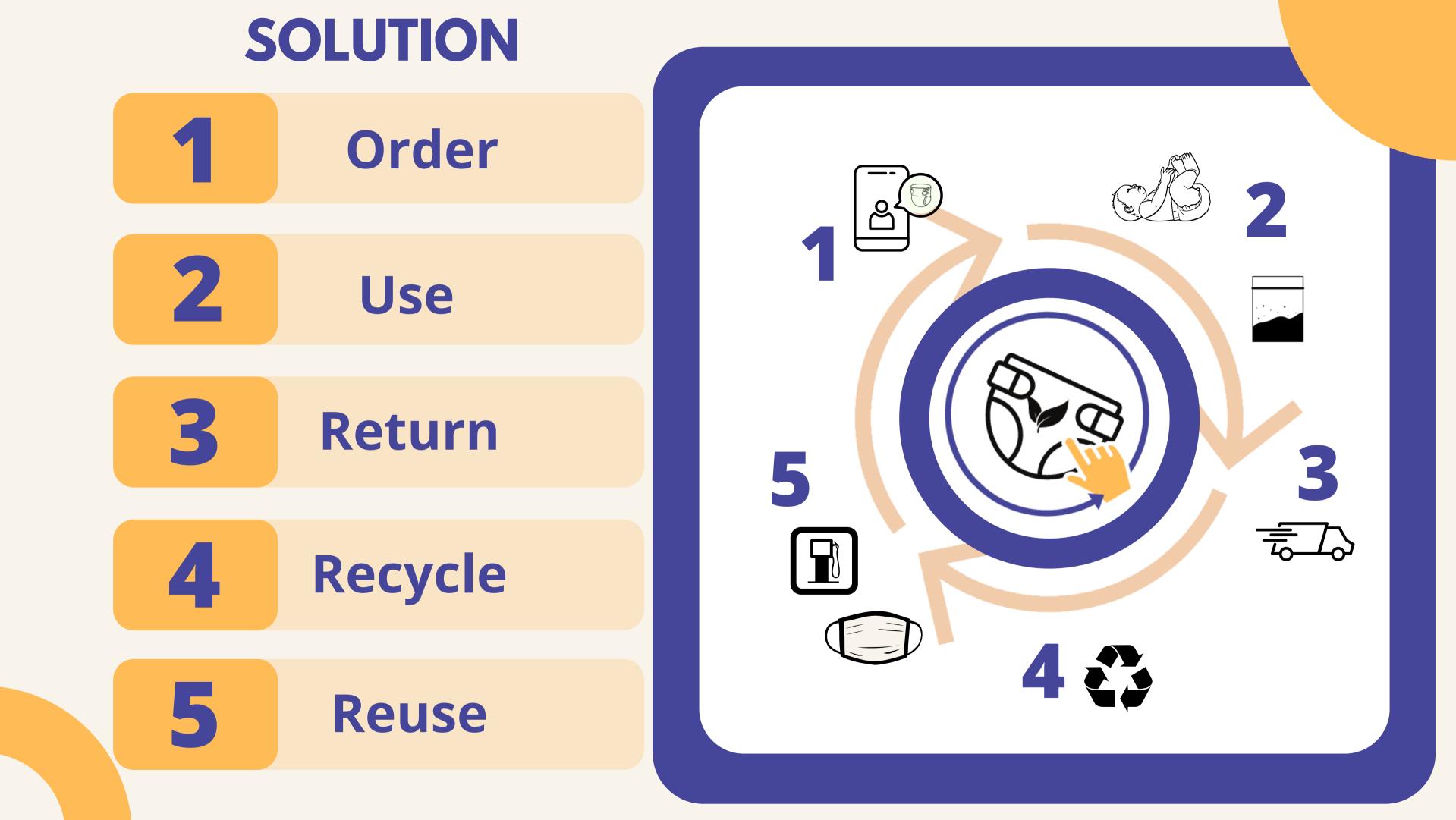
### Not recycled

Dumped in the wild or incinerated



## PROBLEM Nappy Waste



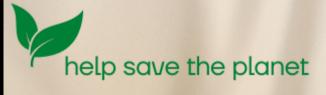




#### Packages and Pricing

Choose the plan that suits you the best

Get one week for free



Double

Diapers and baby products for 2 toddlers

Home delivery and waste pick up

Co2 Neutral

€179

Free 7 day trial

# Standard

Diapers and baby products for one toddler

Home delivery and waste pick up

Co2 Neutral

€99

ree 7 day tria



## **Delivery & Collection**











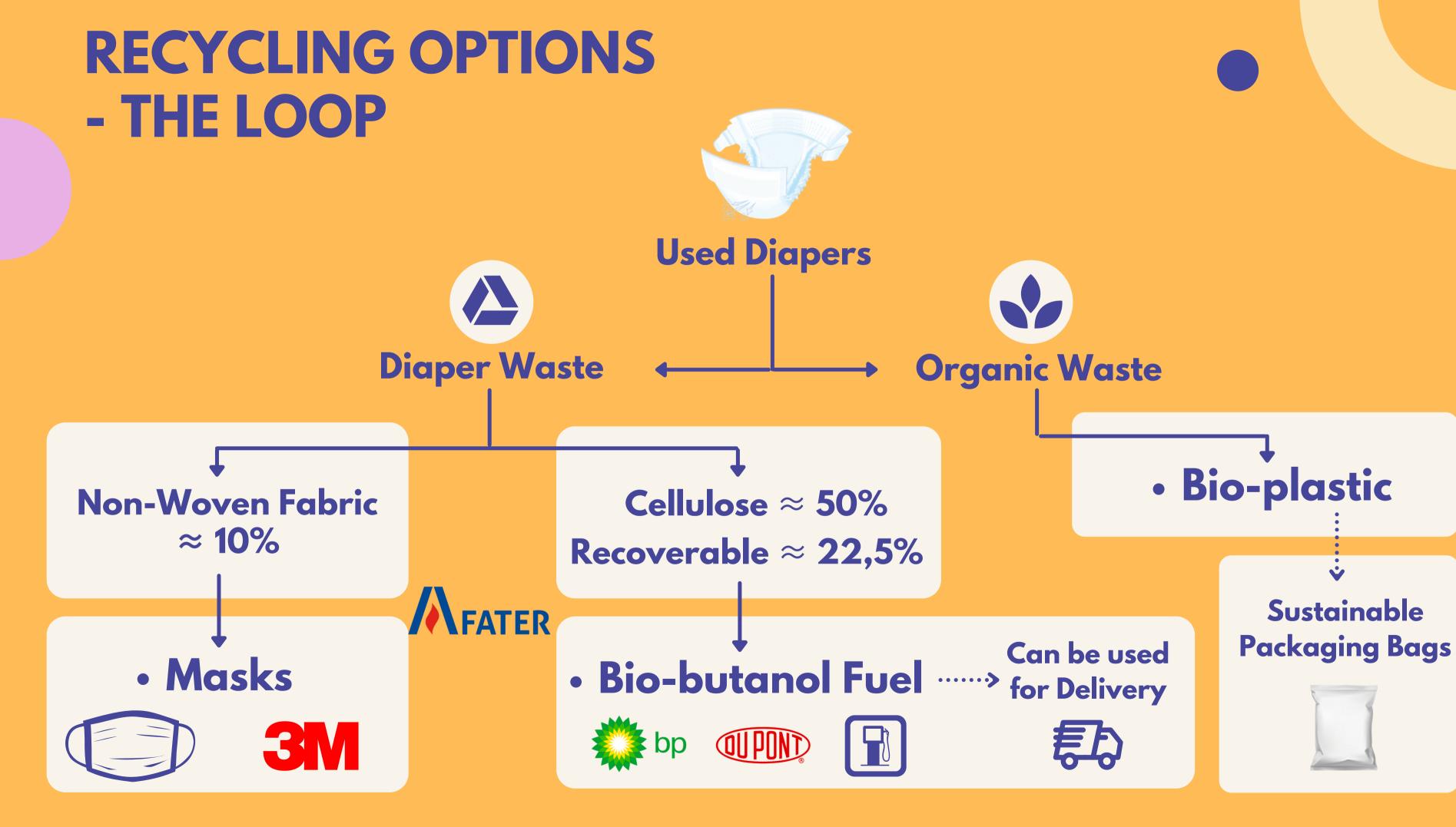
**Financial Benefit Time Benefit Risk Reduction Strategic Relevance** 

#### **Short-Term**



**OPTION B Delivery & Collection** by diaper company



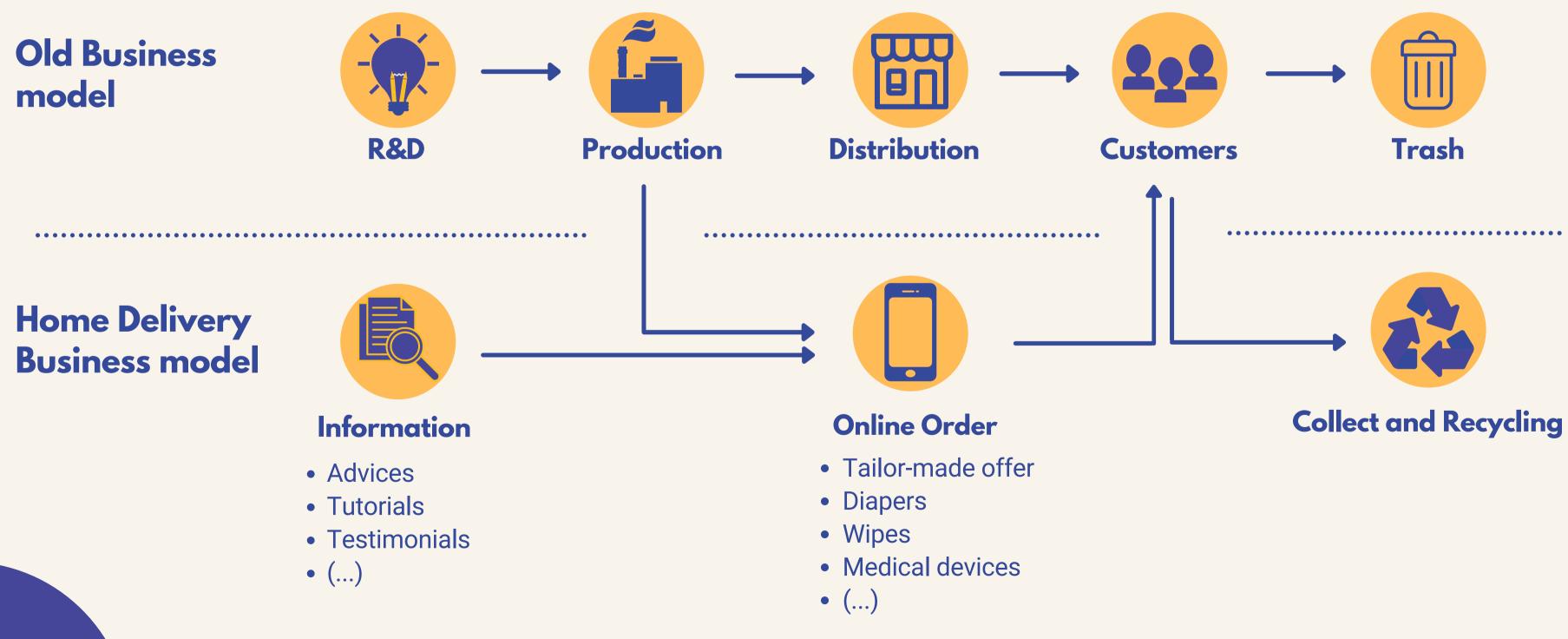


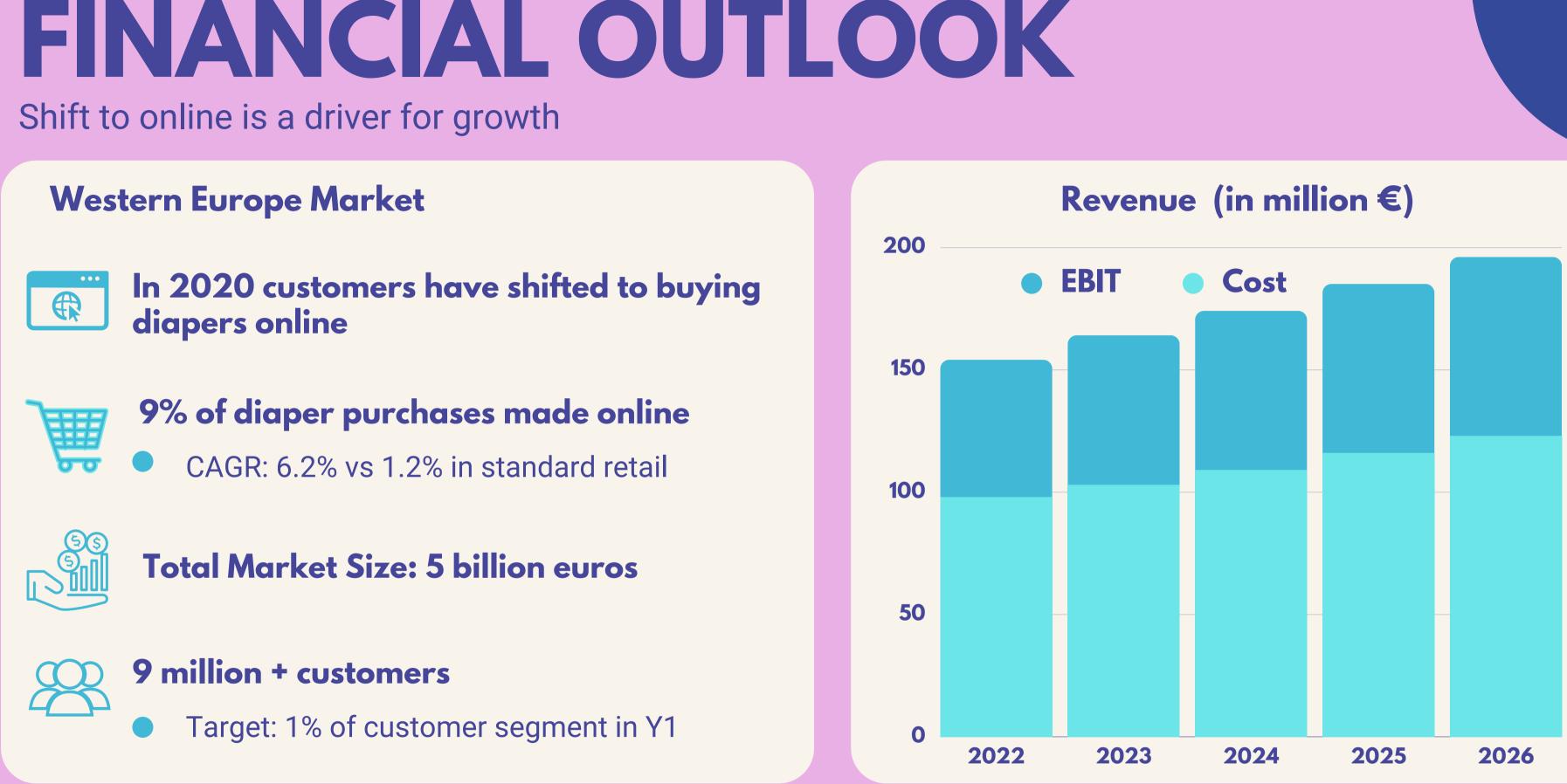
### **CUSTOMER JOURNEY**



## **Business model**

A value proposition designed to meet the needs of young parents





Source: Euromonitor (see appendix)

# ASSUMPTIONS

Western Europe Market for Diapers	Calculations	2022	2023	2024	2025	
2021						
Total Population		507				
2020						
Revenue (million)		4995				
P&G Market Share		45.00%				
Overall CAGR%		1.20%				
E-Commerce Market Share		9.00%				
E-Commerce CAGR% for	or diapers	6.20%				
Source: Euromonitor						
Diaper price monthly p	er customer					
Pamper's monthly pack		45€				
Assumptions						
Wholesaler margin		50%				
Product cost	40*50%	20€				
Annual spending per customer	45€*12	540€				
#Customers in Europe	499500000/540	9250000				
Expected Market Penetration #Customers	1% of total with 6.2% CAGR	92500	98235	104325.57	110793.7553	117662.9682

# PRICING

Pricing		
Delivery	Fuel + hourly wage = 25€ per hour. 5 deliveries per hour	€20.00
Diaper cost		€22.50
Other products		€15.00
Total Cost		€57.50
Price		€99.00
Difference		€41.50
2 baby pack	Price x2 - delivery	€179.00
3 baby pack	Price x3 - 2x delive	€259.00
Avg. Basket	5:2:1 ratio	€139.00
Misc. costs	Handeling etc.	€10

# **REVENUE STREAM**

Investments						
App development	€100,000.00					
	Calculation	2022	2023	2024	2025	2026
Number of customers		92500	98235	104325.57	110793.7553	117662.9682
Cost						
Product	€22.5 x #customers x 12	€24,975,000.00	€26,523,450.00	€28,167,903.90	€29,914,313.94	€31,769,001.41
Delivery	€20 x #customers x 12	€22,200,000.00	€23,576,400.00	€25,038,136.80	€26,590,501.28	€28,239,112.36
Арр	Invenstment + maintenance	€1,110,000.00	€12,000.00	€14,000.00	€16,000.00	€18,000.00
Marketing	20-25% of revenue	€38,572,500.00	€40,963,995.00	€43,503,762.69	€46,200,995.98	€49,065,457.73
Misc. cost	€10x#customers x12	€11,100,000.00	€11,788,200.00	€12,519,068.40	€13,295,250.64	€14,119,556.18
Total Cost		€97,957,500.00	€102,864,045.00	€109,242,871.79	€116,017,061.84	€123,211,127.68
Cost % of revenue		63.49%	62.78%	62.78%	62.78%	62.78%
Revenue	#customer x avg. basket x12	€154,290,000.00	€163,855,980.00	€174,015,050.76	€184,803,983.9 <sup>2</sup>	1€196,261,830.91
EBIT	revenue-cost	€56,332,500.00	€60,991,935.00	€64,772,178.97	€68,786,922.07	€73,050,703.23
EBIT %		36.51%				

